## Anchor

Twilght hat trim

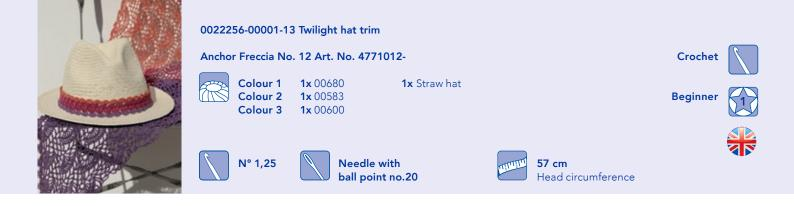




AnchorCrafts.com


Designed by Anchor Studio Design No.: 0022256-00001-13

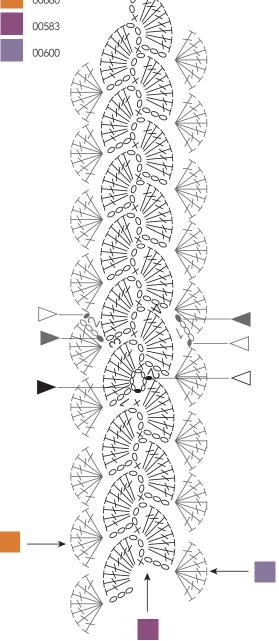
MEZ Needlecraft GmbH, 2019. All Rights Reserved.



## Hat **INSTRUCTIONS** Work the trim in the required length according to the chart. Change colours: See chart. **FINISHING OFF**

Sew the crocheted trim onto the hat.





## WASHING INSTRUCTIONS

All our threads are produced in accordance with Oeko-Tex standards. PH values are tested and all our colour dye lots adhere to Global fastness standards. However, it is important to follow our thread washing instructions. Particularly with dark colors, excess dye can remain on the thread. To minimise any potential bleeding of excess dyestuff it is important to wash the products in THE HOTTEST TEMPERATURE possible, in accordance with the specifications of the fabrics, and use a large amount of water. Please make sure that you also follow the fabric washing instructions where appropriate. As a precaution, you can also use decolorating sheets that you can find in any supermarket.



Please review our full terms of use of this pattern on our website © Copyright MEZ Needlecraft GmbH, 2019.